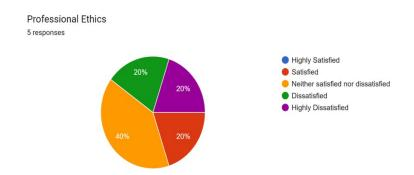
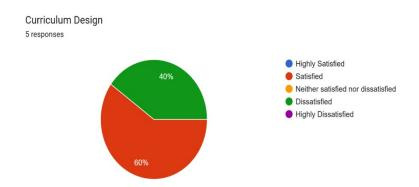
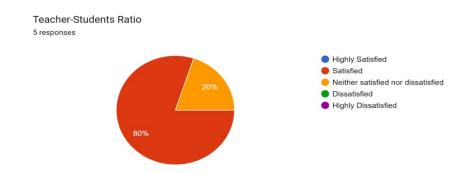
Permanent Faculty Satisfaction Survey



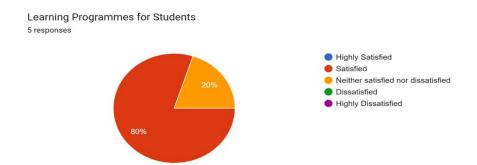
Majority of the respondents are neither satisfied nor dissatisfied with the professional ethics of the college.



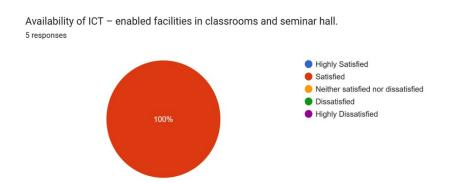
Majority of the respondents are satisfied with the curriculum design of the college.



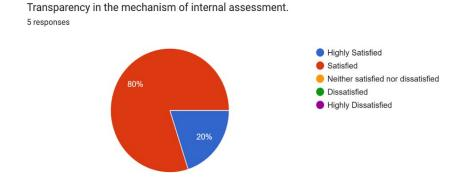
Majority of the respondents are satisfied with the Teacher-Student ratio of the college.



Majority of the respondents are satisfied with the learning programmes for the students ofthe college.

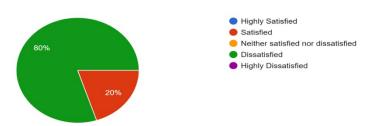


Majority of the respondents are satisfied with the Availability of ICT in the college.

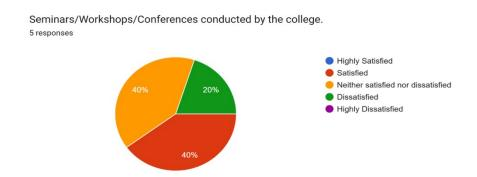


Majority of the respondents are satisfied with the transparency in the mechanism ofinternal assessment of the college.

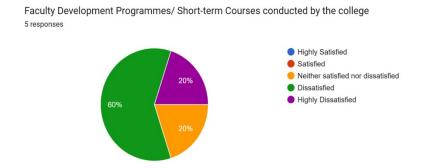
Critical thinking and problem solving skills of students. 5 responses



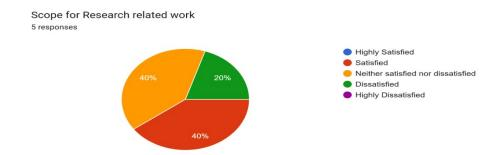
Majority of the respondents are dissatisfied with the critical thinking and problem solving skillsof the students of the college.



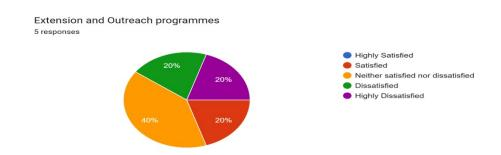
Majority of the respondents are satisfied with the seminars/workshops/conferencesconducted by the college.



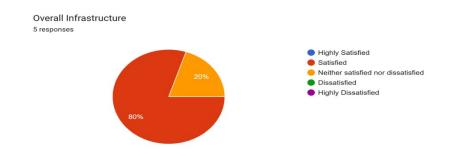
Majority of the respondents are dissatisfied with the FDP/ Short-term courses conductedby the college.



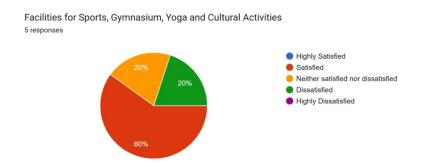
Majority of the respondents are satisfied with the scope for research related work.



Majority of the respondents are neither satisfied nor dissatisfied with the extension and outreach programmes of the college.

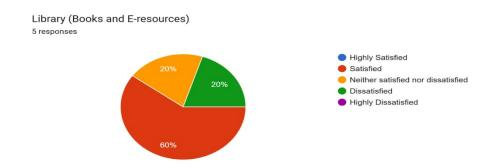


Majority of the respondents are satisfied with the overall infrastructure of the college.

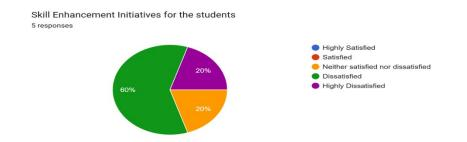


Majority of the respondents are satisfied with the facilities for sports, gymnasium,

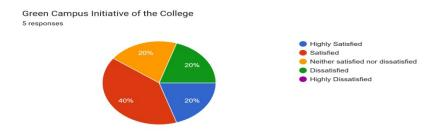
yoga and cultural activities of the college.



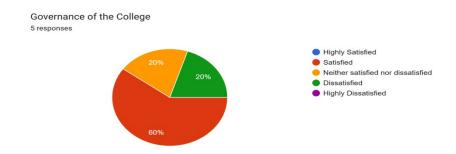
Majority of the respondents are satisfied with the library of the college.



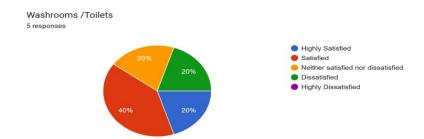
Majority of the respondents are dissatisfied with the Teacher-Student skill enhancementinitiative for students of the college.



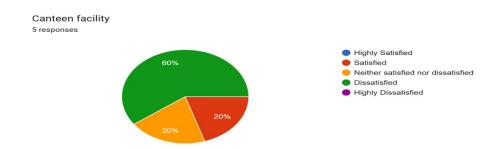
Majority of the respondents are satisfied with the green campus initiative of the college.



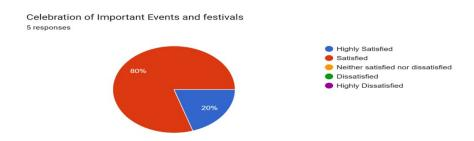
Majority of the respondents are satisfied with the governance of the college.



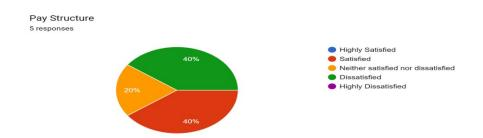
Majority of the respondents are satisfied with the washrooms/toilets of the college.



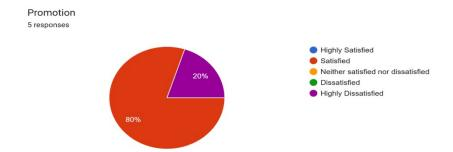
Majority of the respondents are dissatisfied with the canteen facility of the college.



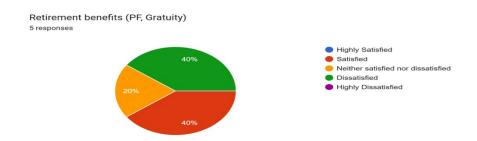
Majority of the respondents are satisfied with the celebration of important events and festivals in the college.



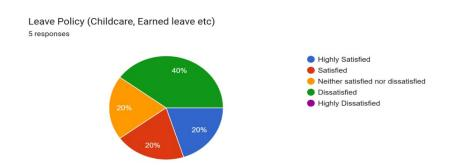
Majority of the respondents are satisfied with the pay structure of the college.



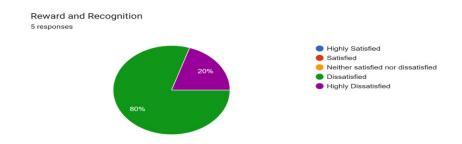
Majority of the respondents are satisfied with the promotion policy of the college.



Majority of the respondents are satisfied with the retirement benefits of the college.

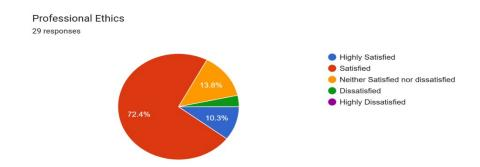


Majority of the respondents are dissatisfied with the leave policy of the college.

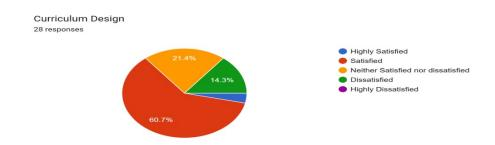


Majority of the respondents are dissatisfied with the reward and recognition of thecollege.

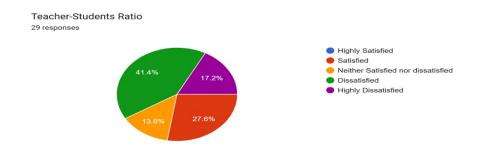
Sanctioned Faculty Satisfaction Survey



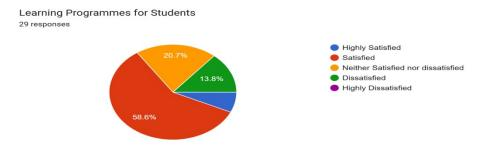
Majority of the respondents are satisfied with the professional ethics of the college.



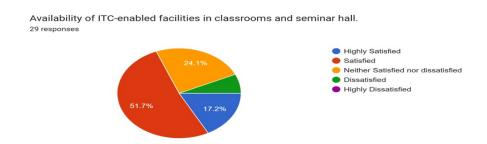
Majority of the respondents are satisfied with the curriculum design of the college.



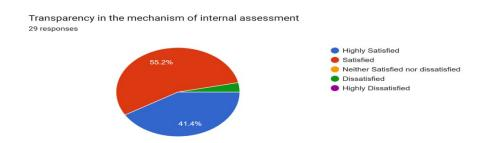
Majority of the respondents are dissatisfied with the Teacher-Student ratio of the college.



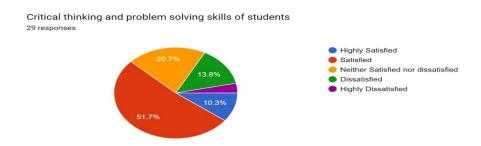
Majority of the respondents are satisfied with the learning programmes for the students of the college.



Majority of the respondents are satisfied with the Availability of ICT in the college.



Majority of the respondents are satisfied with the transparency in the mechanism ofinternal assessment of the college.



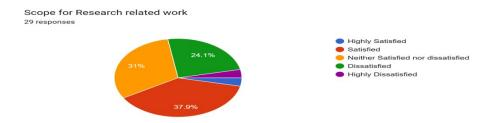
Majority of the respondents are satisfied with the critical thinking and problem solving skillsof the students of the college.

Seminars/Workshops/Conferences conducted by the college. 29 responses Highly Satisfied Satisfied Neither Satisfied on dissatisfied Dissatisfied Highly Dissatisfied Highly Dissatisfied

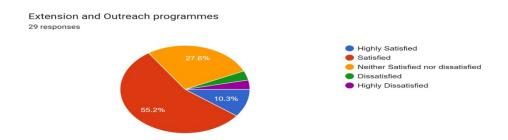
Majority of the respondents are satisfied with the seminars/workshops/conferencesconducted by the college.



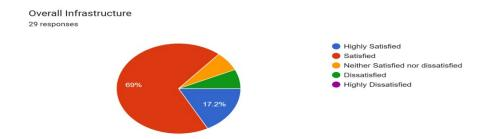
Majority of the respondents are satisfied with the FDP/ Short-term courses conducted bythe college.



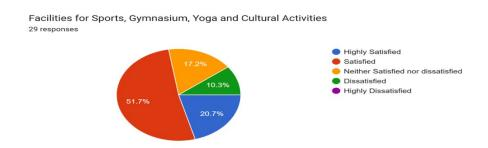
Majority of the respondents are satisfied with the scope for research related work.



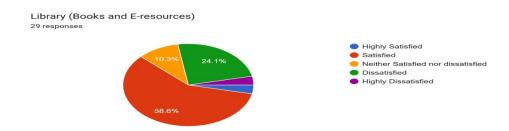
Majority of the respondents are satisfied with the extension and outreach programmes of the college.



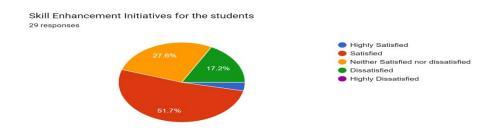
Majority of the respondents are satisfied with the overall infrastructure of the college.



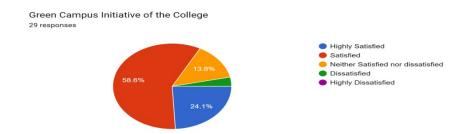
Majority of the respondents are satisfied with the facilities for sports, gymnasium, yoga and cultural activities of the college.



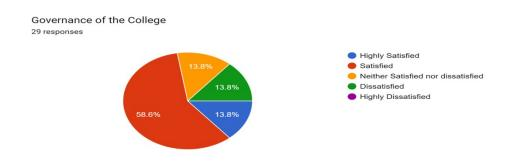
Majority of the respondents are satisfied with the library of the college



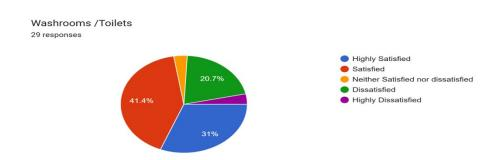
Majority of the respondents are satisfied with the Teacher-Student skill enhancementinitiative for students of the college.



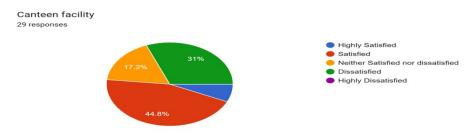
Majority of the respondents are satisfied with the green campus initiative of the college.



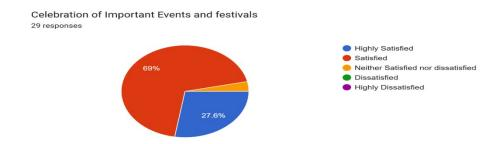
Majority of the respondents are satisfied with the governance of the college.



Majority of the respondents are satisfied with the washrooms/toilets of the college

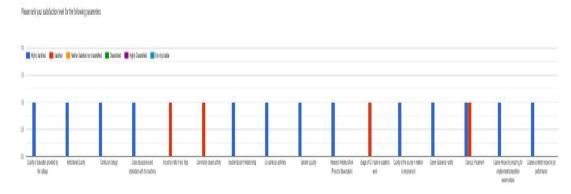


Majority of the respondents are satisfied with the canteen facility of the college.

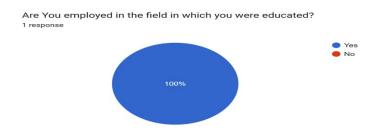


Majority of the respondents are satisfied with the celebration of important events and festivals in the college.

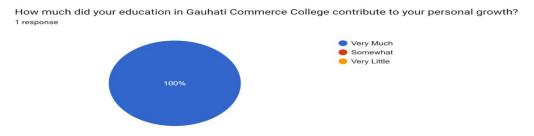
Alumni Satisfaction Survey



It can be observed from the above bar chart that the majority of the respondents are either highly satisfied or satisfied with the college's Quality of Education, Institutional Quality, Curriculum Design, Class discussions and interaction with the teachers, Industrial visits/ Field Trips, Community based activity, Teacher-Student Relationship, Co-curricular activities, Gender Equality Research Related Work(Projects/ dissertation), Usage of ICT tools in academic work, Quality of the course in relation to employment, Career Guidance Facility, Campus Placement, Course Helped in preparing for employment/competitive examinations, Course contents helped in job performance.

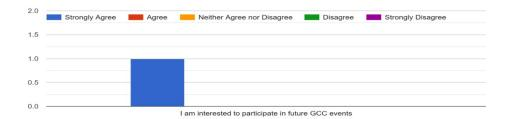


Most of the respondents are employed in the fields they are specialized in.



100% of the respondents have agreed that the education they received from GauhatiCommerce College have contributed to their personal growth.

Please rate the degree of agreeableness for the following statement.



100% of the respondents are willing to participate in any future events of GauhatiCommerce College.

PARENTS' SATISFACTION SURVEY-Self Financing courses

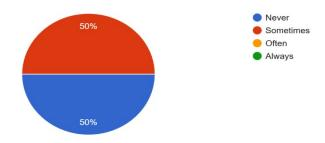
8. Do you think the environment of the college is favourable for the overall development of your ward?

4 responses

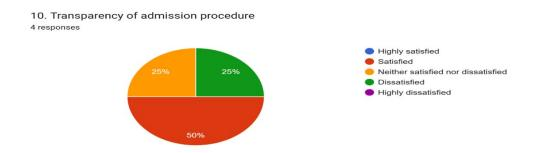


Majority of the respondents agrees that the environment of the college is favourable for overall development of their ward.

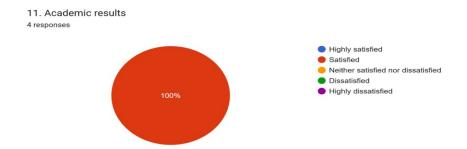
9. Have you experienced any trouble/difficulty in communicating with the college authorities? 4 responses



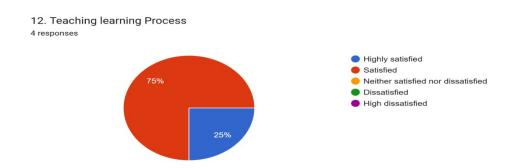
Majority of the respondents never experienced any trouble/ difficulty in communicating with the college authorities.



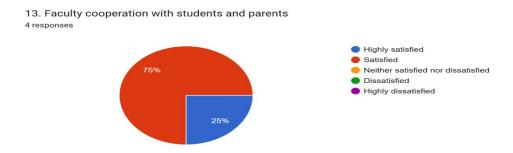
Majority of the respondents are satisfied with the transparency of admission procedure.



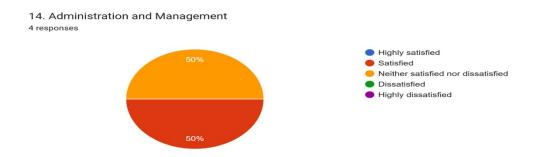
Majority of the respondents are satisfied with the academic results.



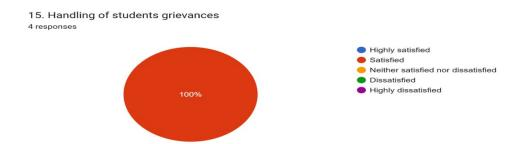
Majority of the respondents are satisfied with the teaching learning process.



Majority of the respondents are satisfied with the faculty cooperation with students and parents.



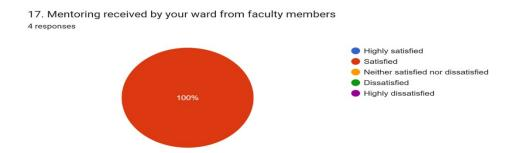
Majority of the respondents are satisfied with the administration and management.



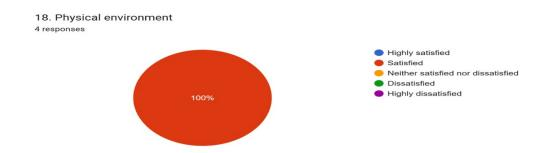
Majority of the respondents are satisfied with the handling of student's grievances.



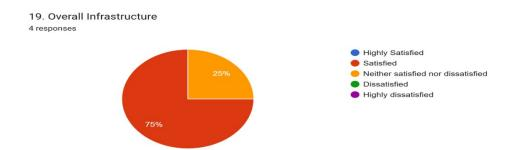
Majority of the respondents are satisfied with the academic discipline.



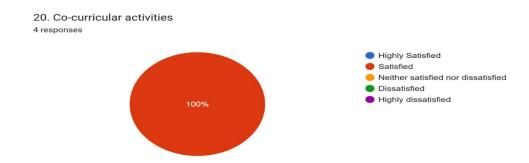
Majority of the respondents are satisfied with the mentoring received by your wand from faculty members.



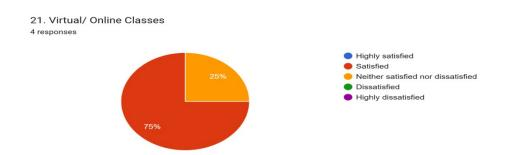
Majority of the respondents are satisfied with the physical environment.



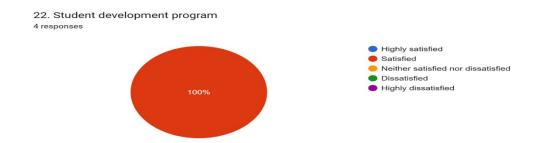
Majority of the respondents are satisfied with the overall infrastructure.



Majority of the respondents are satisfied with the co-curricular activities.

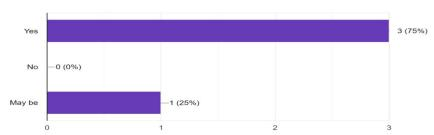


Majority of the respondents are satisfied with the Virtual/Online classes.



Majority of the respondents are satisfied with the student development program.

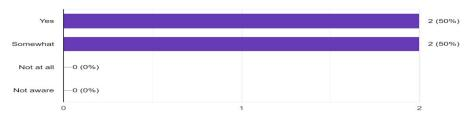
23. Would you like to receive regular updates about your wards performance? ⁴ responses



Majority of the respondents are satisfied with the regular updates about their wards performance.

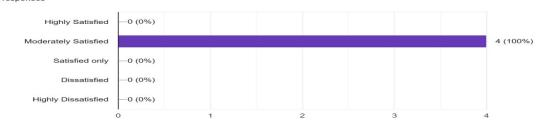
24. Have you noticed any improvement in the personality/ moral values/ soft skills/ maturity of your ward since he/ she joined the college?

4 responses



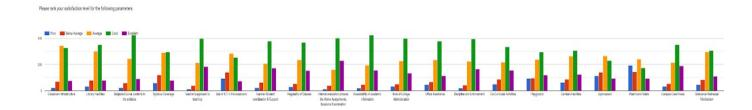
Majority of the respondents are satisfied with the improvement in the personality/moral values/soft skills/maturity of their ward since they joined college.

25. What is your overall level of satisfaction for this college? 4 responses



Majority of the respondents are moderately satisfied with the overall level of satisfaction for the college.

Students Satisfaction Survey



Most of the students have responded as good when judging the college in terms of Classroom infrastructure, Library Facilities, Subjects/Course contents in the syllabus, Syllabus Coverage, Teacher's approach to teaching, Use of ICT in the classroom, Teacher-Student coordination & Support, Regularity of Classes, Internal evaluation process like Home Assignments and Sessional Examination, Accessibility of academic information, Role of College Administration, Office Assistance, Discipline and Enforcement, Co-Curricular Activities, Playground, Canteen Facilities, Gymnasium, Washroom/Toilets, Campus Cleanliness and Grievance Redressal Mechanism.